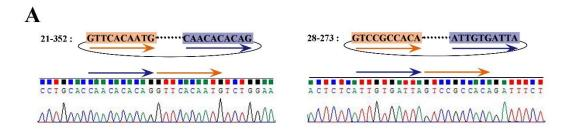
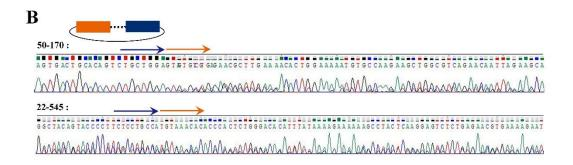
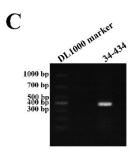
## **Supplementary Figures**







**Supplementary Figure 1.** Supplementary figure. (**A**)Sanger sequencing of 21-352 and 28-273 confirming the back-splicing junction in PCR products. (**B**) Sanger sequencing result of 50-170 and 22-545. (**C**) Amplification result of 34-434 using divergent PCR primers