## **Supplementary information – SI.4.1**

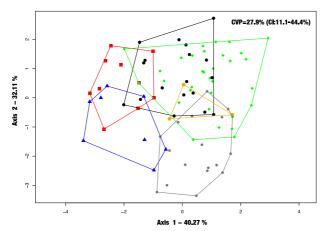
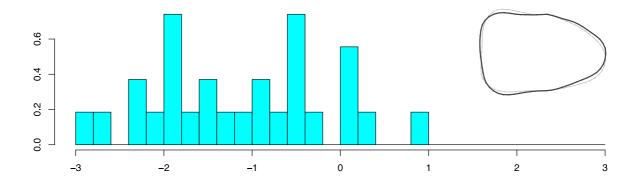


Figure SI.4.1.1 Linear discriminant analysis (LDA) of Lesser Antillean molar shape differences among the archaeological sites of Martinique (orange dot: Clavius Marius, blue triangle: Le Carbet Perrinon Doume, red square: Le Carbet Pory Papy, black dot: Anse Trabaud, green diamond: Macabou, grey dot: Dizac).



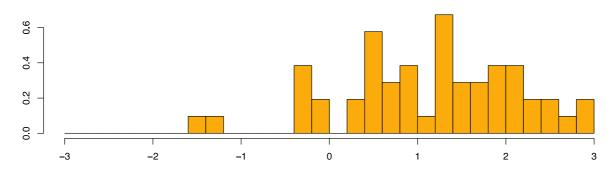


Figure SI.4.1.2 Distribution of Martinique molar shape differences according to the different periods (turquoise: Early Ceramic; orange: Late Ceramic), and visualization of shape variations across the axis (black: positive values; grey: negative values).